

QUICK-KEY® SPOOLBELT CONVEYOR

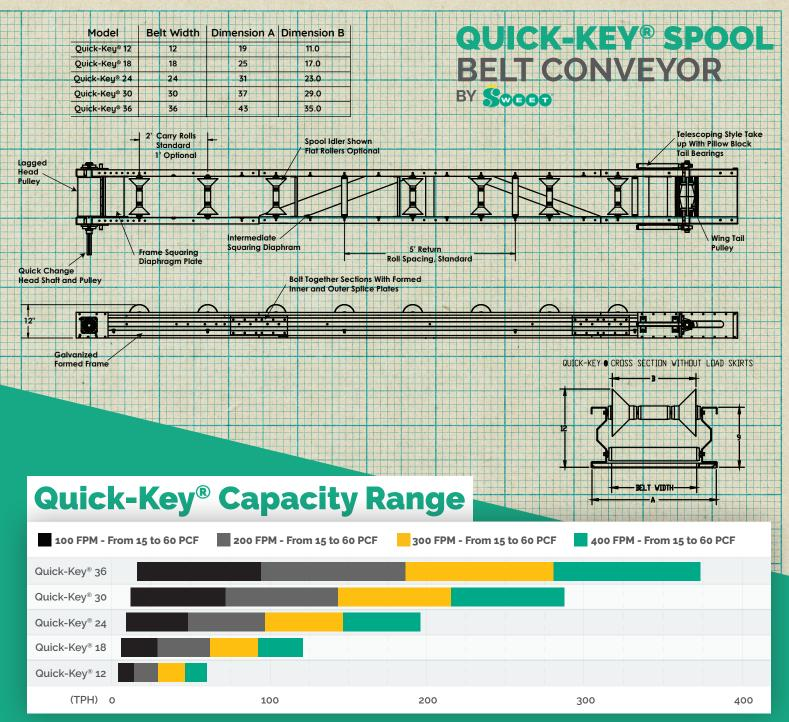
Quick-Key® Belt Conveyors are uniquely designed, all-galvanized belt conveyors. With a low profile height of just 12 inches, they're perfect for spaces with limited room. The rigid construction offers greater span potential, while the quick-change key slots allow for flexible idler spacing. Our conveyors come in different belt widths and include spool idlers with sealed motor grade ball bearings.

- (A) Head Shaft & Lagged Pulley
- B Double Splice-Plate Frame
 Minimum maintenance self-cleaning
 bolted frame
- © Squaring Diaphragm Plate
- Return Spool Idlers
 S' standard
- E Carrying Spool Idlers
 2' standard and 1' optional centers
- F Galvanized Formed Frame
 Constructed out of G140 galvanized steel
 and features Idler Slots
- Quick-Key® Idler Slots
 A proprietary design that enables easy swapping and maintenance

- H Telescoping Take-Up
 Features Pillow Block Bearings and is
 designed to enhance product clean-out
- Wing Tail Pulley
 Outfitted with screw take-ups
- Optional head, head box extension, trough, and tail covers
- K Load Skirt
 Optional, from 3' to complete conveyor
- L Head Box Extension
- Drive Torque Arm
 Optional
- N Belt
 Optional: belt scraper/bru









Capacities and performance are based on ideal conditions and are approximate. Specifications and performance data are subject to change without notice and without responsibility of the manufacturer to incorporate changes in items previously manufactured.

Quick-Key® Options



Flat Idlers

Flat idlers are typically seen in applications where bagged or boxed products are being moved horizontally or at an incline from one point to another.



Spool Idlers

Spool Idlers are designed for aggregates and other bulk materials that would benefit from a troughing belt. They are available with a flat or cleated belt for inclined applications.

